

## **Assembly Instructions** Rebecca Bench

Code: 00005 V3



 $(W \times D \times H) 1.80 \text{m} \times 0.240 \text{m} \times 0.43 \text{m}$ 



### **ONLINE ASSEMBLY VIDEO AVAILABLE**

Please scan the QR code or visit zestoutdoorlivingsupport.co.uk



#### PLEASE KEEP THESE INSTRUCTIONS





## Every Zest 4 Leisure product is unique because each piece of timber has its own distinctive, natural features.

Zest 4 Leisure sources all of its timber from responsibly-managed forests and everything it designs and produces meets the highest standards of sustainability. Zest 4 Leisure ensures that all timber and timber-related products are certified to Forestry Stewardship Council (FSC®).

This is vital not only for the health of the planet, but also shows Zest 4 Leisure's commitment to the environment and to responsible sourcing. Timber is a natural material and, as such, will fit beautifully within any outdoor space. This also means that all Zest 4 Leisure pieces are unique because every piece of timber has its own distinctive features.



# Natural and Unique...

Changes in temperature and humidity will cause expansion and contraction so Zest products need time to adjust to where the owners live. A few splits or cracks are part of the maturing process and will not affect strength or durability. Knots embedded in the wood are natural and tell the story of the tree which made them. Customers may notice variations in colour but, once out in the garden and exposed to the sun, colour and shading will even out.

Most Zest 4 Leisure products are pressure treated which protects the timber from rot and means customers will be able to enjoy the products in their garden for many years.


Fresh pressure treatment sometimes leads to a small amount of greenspotting on the surface of new timber as the natural salt leaves the wood. This will fade away over time and is in no way detrimental to quality or durability.

Splits and cracks occur naturally in the timber grain due to changing temperatures and humidity levels. They are not usually a cause for concern as they don't affect the strength or durability of the product. If however, a 2p coin can fit into the split or crack there may be an issue so it should be reported to the retailer in writing with photographic evidence.

#### The benefits of slow grown timber

Slow grown timber from Eastern Europe is ideal for timber garden furniture. It produces a stronger grain in the wood giving it more durability and is said to be as strong as some hard woods.





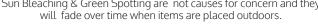
Normal splits are characteristics of timber.



Knots are characteristics of timber



Sun Bleaching & Green Spotting are not causes for concern and they



Should you find a large split or dead knot, please email a photo to your retailer for investigation.


### **Rebecca Bench Assembly Instructions**

Requires 2 person assembly.

Tools required: Corded / Cordless Drill, Pozi-drive Bit / Screwdriver, 3mm Drill Bit required in order for you to drill all screw holes before construction.


Rebecca Bench Pack List				
Code	Item	Description	Quantity	
09241	А	Leg	6	
09242	В	Seat	1	

	11607 - Rebecca Bench Fixings List			
Item	Description	Quantity		
1	70mm Screws	8		



This product is made from pressure-treated timber. It should not be painted or coated with any other treatment until at least 6 months after purchase

8



Position Leg A as shown in Fig.1a and attach to Seat B using 4no 70mm Screws 2no per side (Figs.1b & 1c). Ensure Leg A is completely flush into groove before fixing. Repeat procedure for the remaining Leg A.



Your Rebecca Bench is now complete.